Data Is the New Coconut Water

Matt Agustin, Research Associate, Arts Ed Collective

Arts Now: LA County
Arts Education Summit
December 2017



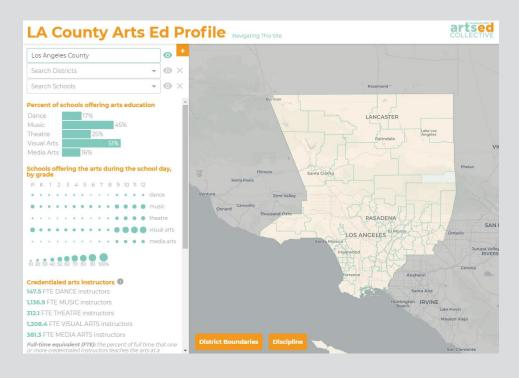
LOS ANGELES COUNTY, CALIFORNIA





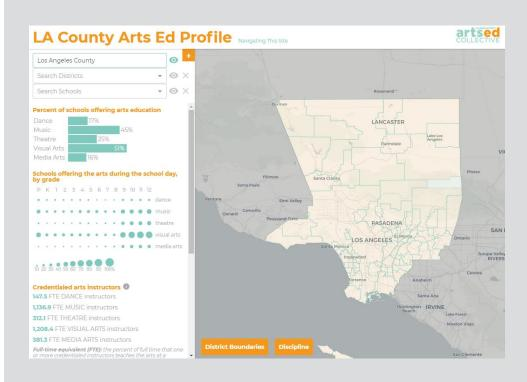






- Online, interactive arts education data tool
- Find stats about the county, a district or a school
 - Disciplines offered
 - Number of credentialed arts instructors
 - Community arts partners
- Side-by-side comparison of data

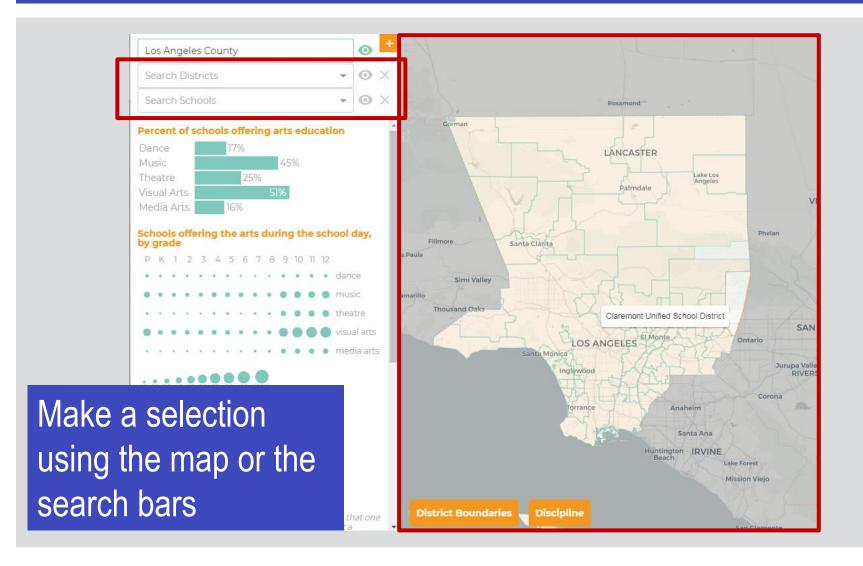




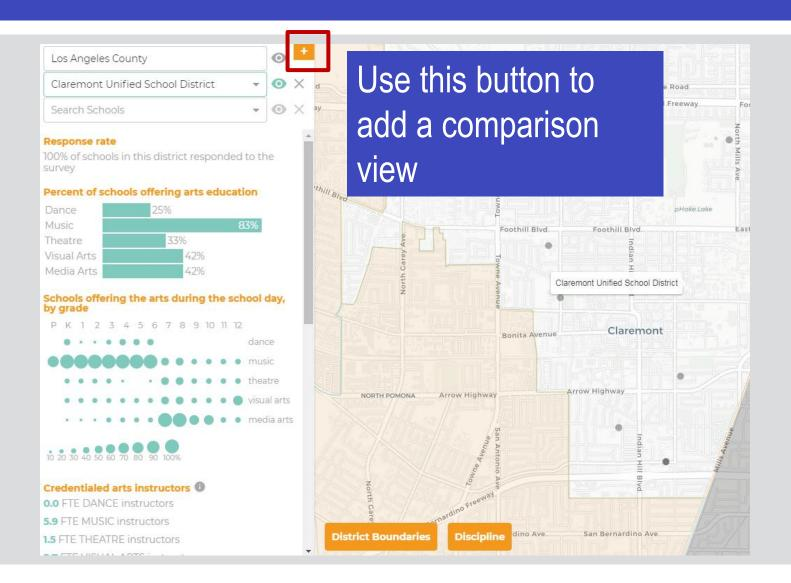
- Where is the data from?
 - Arts Ed Profile survey
 - California Department of Education

FAQ at lacountyartsedcollective.org/profile

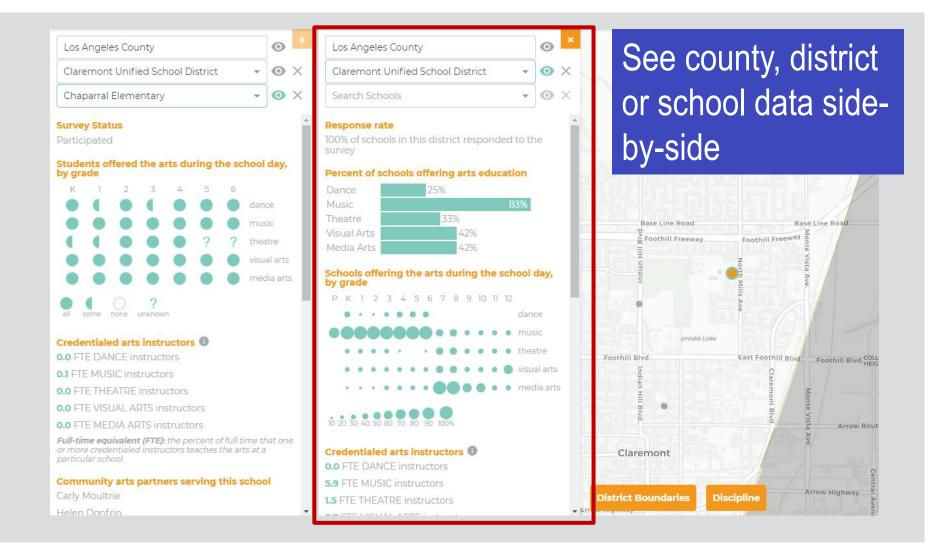




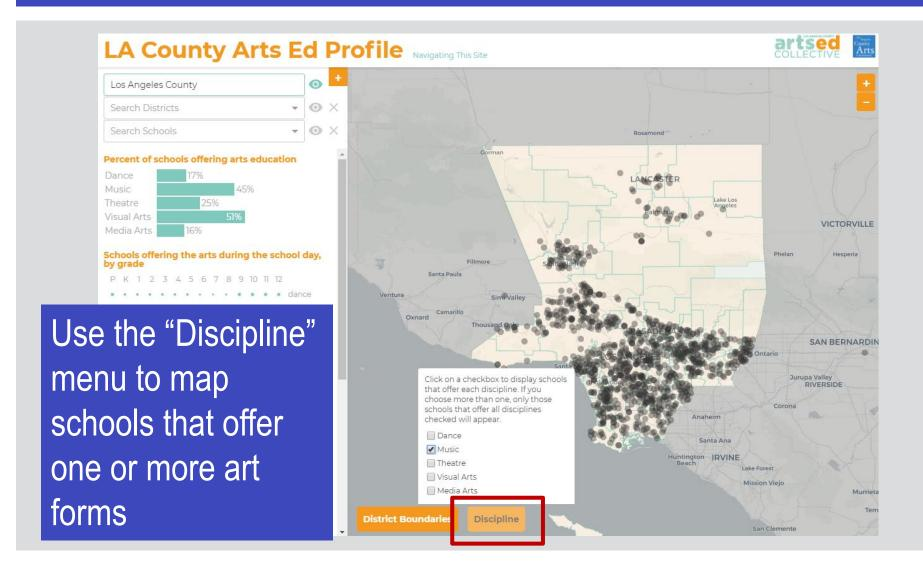














lacountyartsedcollective.org/profile




Data, Declarations & District Arts Plans





Second Grader



"Why, sometimes I've believed as many as six impossible things before breakfast."

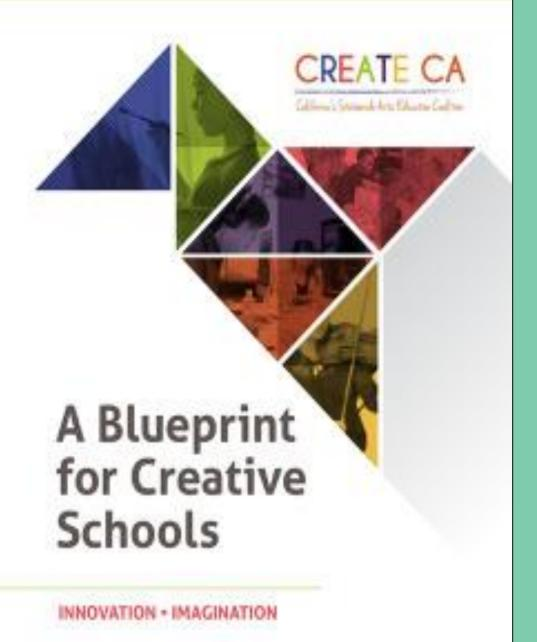
Lewis Carroll, Alice in Wonderland

CREATE CA is a coalition of dedicated and innovative leaders who understand that together we have the power to create lasting change for every California student.

Our mission is to ensure ALL students are able to reach their full potential by advancing an education model that promotes creativity and the arts for the 21st century workforce

www.CreateCA.net



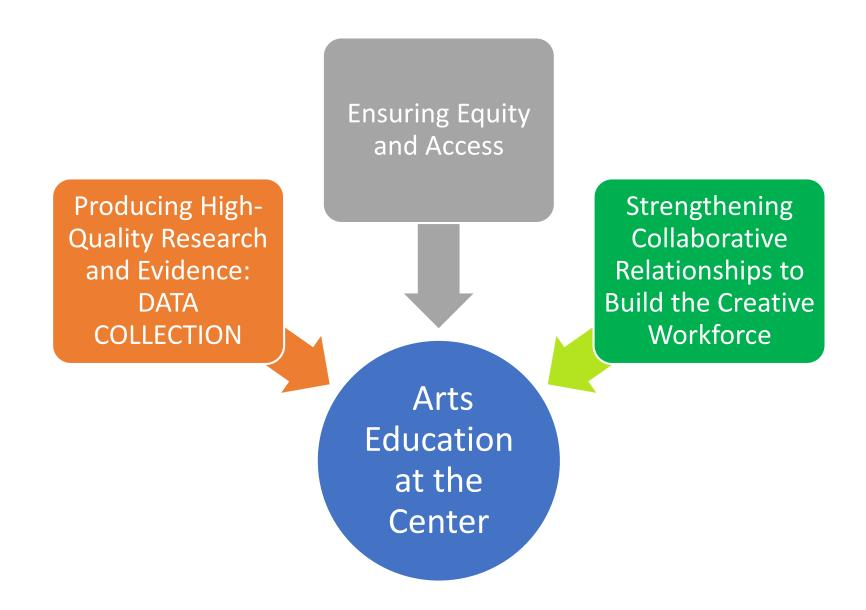


A Vision for...
Systemic
Change

7 Focus Areas

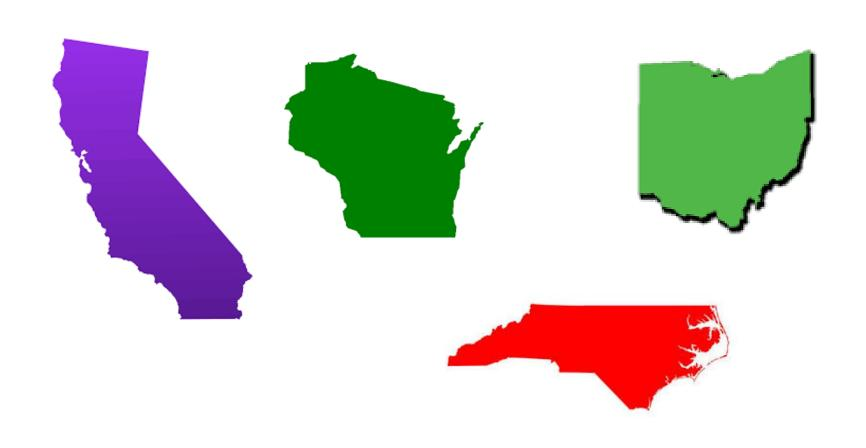
Over 70
Recommendations

www.createca.net



Prioritizing the Blueprint

First Cohort of Four States



Interactive Dashboard

- Secondary school data from CALPADS
- Based on unique student ID
- Course description
- **❖**Teacher ID
- ❖ By grade level and by gender
- Organized down to the school level

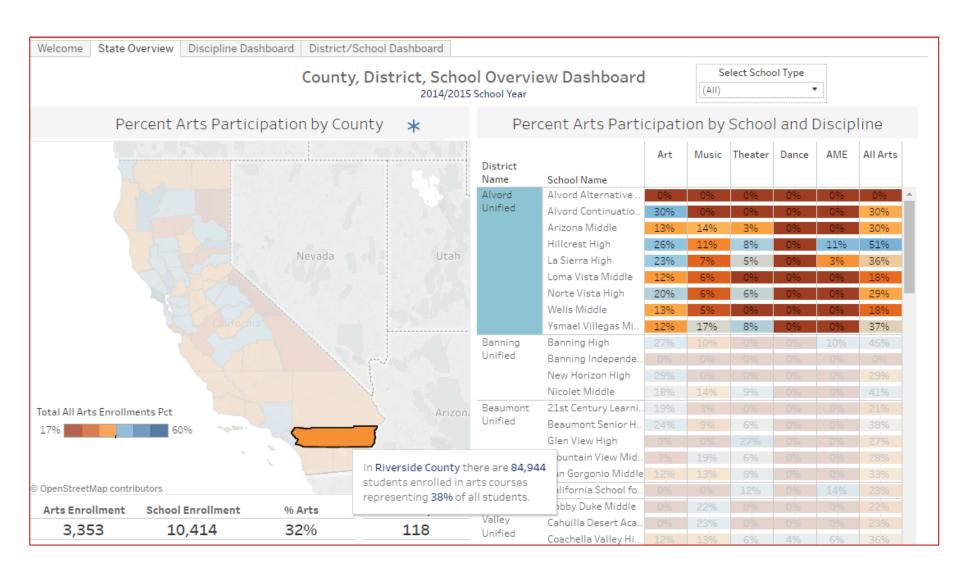


ABOUT ARTS EDUCATION DATA PROJECT DECLARATION OF STUDENT RIGHTS BLUEPRINT EVENTS RESOURCES JOIN US



Arts Ed Data Project – Interactive Dashboard www.createca.net

Welcome State Overview Discipline Dashboard District/School Dashboard Select School Type County, District, School Overview Dashboard (AII) 2014/2015 School Year Percent Arts Participation by County Percent Arts Participation by School and Discipline Music Theater Dance AME All Arts District Name School Name ABC Unified ABC Secondary (Alt.. Artesia High 14% 15% 34% Carmenita Middle 17% 4% 27% 18% 40% Cerritos High 15% 38% 51% Fedde (Pharis F.) M. Gahr (Richard) High 24% 39% Haskell (Pliny Fisk). 19% 6% 6% 31% 31% Ross (Faye) Middle 13% Tetzlaff (Martin B.) 20% 23% Tracy (Wilbur) High. 27% 34% Whitney (Gretchen). 20% 10% 38% Acalanes 52% 52% Acalanes Center for... Union High 14% 20% 50% Acalanes High Campolindo High 15% 25% 6% 16% 59% Total All Arts Enrollments Pct Las Lomas High 26% 46% 13% 17% Miramonte High 23% 44% Acton-Agua Academy of Arts an.. 15% Dulce Academy of Arts an.. Unified @ OpenStreetMap contributors Albert Einstein Aca. 56% 56% Assurance Learning Students w/o Arts Arts Enrollment School Enrollment % Arts High Desert 3,070,640 38% 1,180,106 101,374 Inspire Charter Sch



I Overview Dashboard

School Year

Select School Type	
(AII)	•

Percent Arts Participation by School and Discipline

District		Art	Music	Theater	Dance	AME	All Arts	
Name	School Name							
Alvord Unified	Alvord Alternative	0%	0%	0%	0%	0%	0%	*
	Alvord Continuatio	30%	0%	0%	0%	0%	30%	
	Arizona Middle	13%	14%	3%	0%	0%	30%	
	Hillcrest High	26%	11%	8%	0%	11%	51%	
	La Sierra High	23%	7%	5%	0%	3%	36%	
	Loma Vista Middle	12%	6%	0%	0%	0%	18%	
	Norte Vista High	20%	6%	6%	0%	0%	29%	
	Wells Middle	13%	5%	0%	0%	0%	18%	
	Ysmael Villegas Mi	12%	17%	8%	0%	0%	37%	
Banning Unified	Banning High	27%	10%	0%	0%	10%	45%	
	Ranning Independe	004	0.07	7.07	0.07	0.07	0.07	

Data Executive Summary

Lowest Arts Participation Rates

High Poverty (Free Lunch Students >75%)

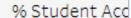
Rural Schools

Title I Schoolwide Eligible Schools

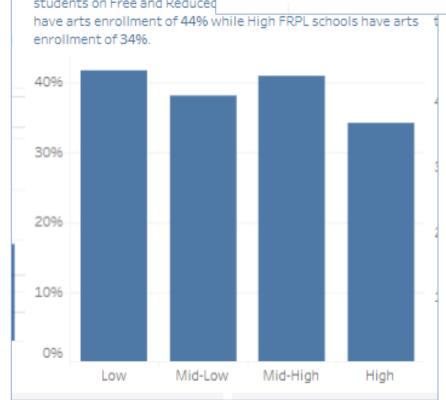
Majority Race Ethnicity "African American"

% Student Access by Free Lunch

Student arts enrollment is impacted by the percentage of students on Free and Reduced Lunch (FRPL). Low FRPL schools have arts enrollment of 44% while High FRPL schools have arts enrollment of 34%.



Student arts enrollment is im students on Free and Reduced



www.createca.net

First tab: Arts Education Data Project

Interactive Dashboard

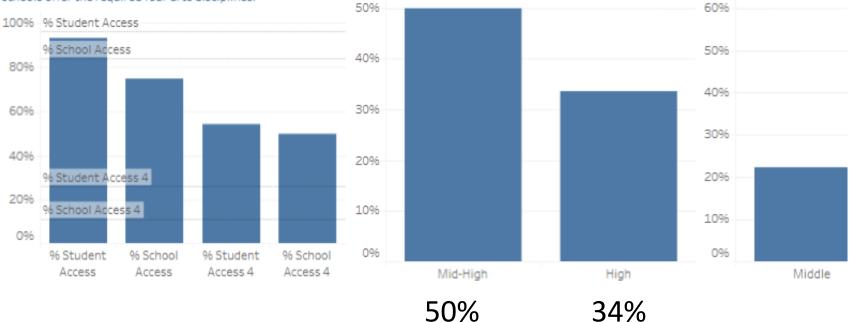
Number of Schools	School Enrollment	Arts Enrollment	% Arts	No Arts Enroll
190	204,273	73,794	36%	5,779

Nearly 97% of all students enrolled have access to arts instruction in schools while 86% of schools reported offering at students on Free and Reduced Lunch (FRPL). Low FRPL schools reporting the highest enro least one arts course. 38% of students are enrolled in an arts course. However, only 26% of all students and 12% of all schools offer the required four arts disciplines.

% Student Access by Free Lunch

Student arts enrollment is impacted by the percentage of have arts enrollment of 44% while High FRPL schools have arts below to view the data by ! enrollment of 34%.

Enrollment varies based or



Declaration of the Rights of All Students to Equity in Arts Learning



I have the right to right to participate and succeed in high-quality courses in all the arts disciplines as part of my basic education, regardless of my background, culture, language or place of residence

Resolution to Adopt the Declaration of the Rights of All Students to Equity in Arts Learning

WHEREAS, [Organization name] acknowledges that arts learning – which includes dance, music, theatre, and visual and media arts – is an essential part of a comprehensive education for all students, pre-K-12, to prepare them for college, career and life.




www.createca.net



The Data
What students
currently have

Arts Ed Plan

The Declaration
What students
have a right to
and should have



pwayne@createca.net

Examining the Data

Find A Partner

What statements of FACT can be made about the data?

What patterns are evident? Compare the two districts.

What are some strengths?

What are the challenges?

What questions do you have as a District leader using an Equity lens?

Questions

Data Is Your Friend



Matt Agustin magustin@arts.lacounty.gov facebook.com/lacountyartsed

www.CreateCA.net
pwayne@createca.net



createcalifornia @crea8ca



